

# **Business Results** First Quarter of Fiscal Year Ending March 31, 2018

## MinebeaMitsumi Inc.

# 1Q net sales, operating income, ordinary income & net income hit record highs

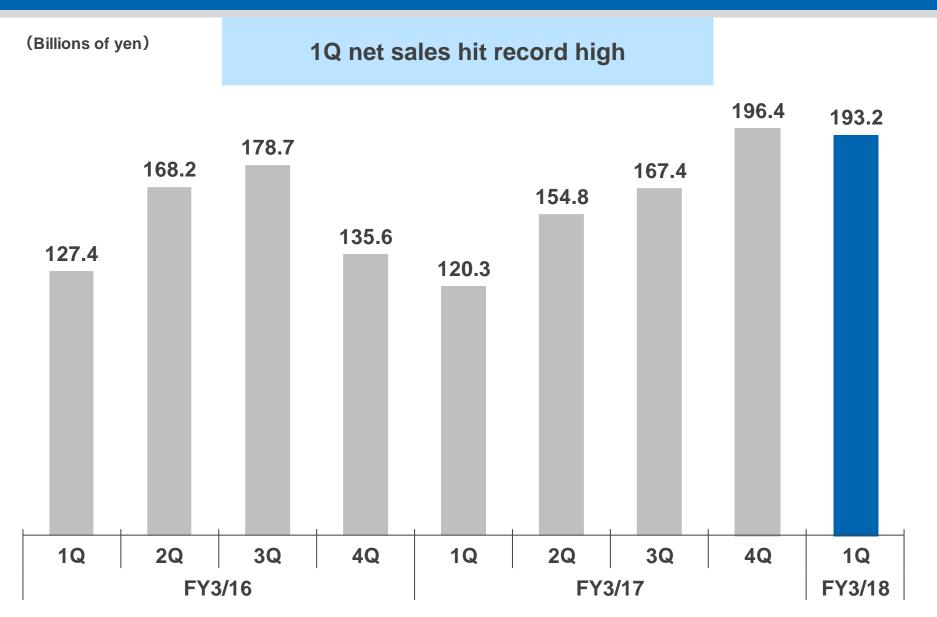
(Millions of yen)	FY3/17		FY3/18	Cha	nge
	1Q	4Q	1Q	YoY	QoQ
Net sales	120,288	196,418	193,204	+60.6%	-1.6%
Operating income	6,971	14,300	17,062	X2.4	+19.3%
Ordinary income	7,255	13,621	17,372	X2.4	+27.5%
Income attributable to owners of the parent	3,176	16,233	14,181	X4.5	-12.6%
Net income per share (yen)	8.48	39.65	33.49	X3.9	-15.5%

Foreign exchange rates	FY3/17 1Q	FY3/17 4Q	FY3/18 1Q
US\$	¥111.12	¥114.29	¥111.48
Euro	¥125.16	¥121.14	¥121.53
Thai Baht	¥3.14	¥3.24	¥3.24
Chinese RMB	¥17.03	¥16.54	¥16.18

MinebeaMitsumi

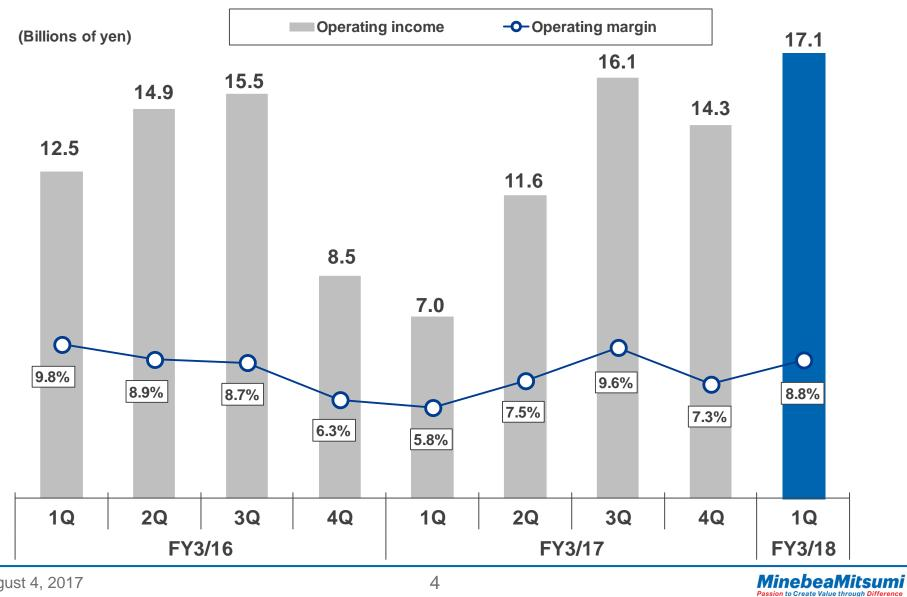
## **Net Sales**

MinebeaMitsumi Passion to Create Value through Difference



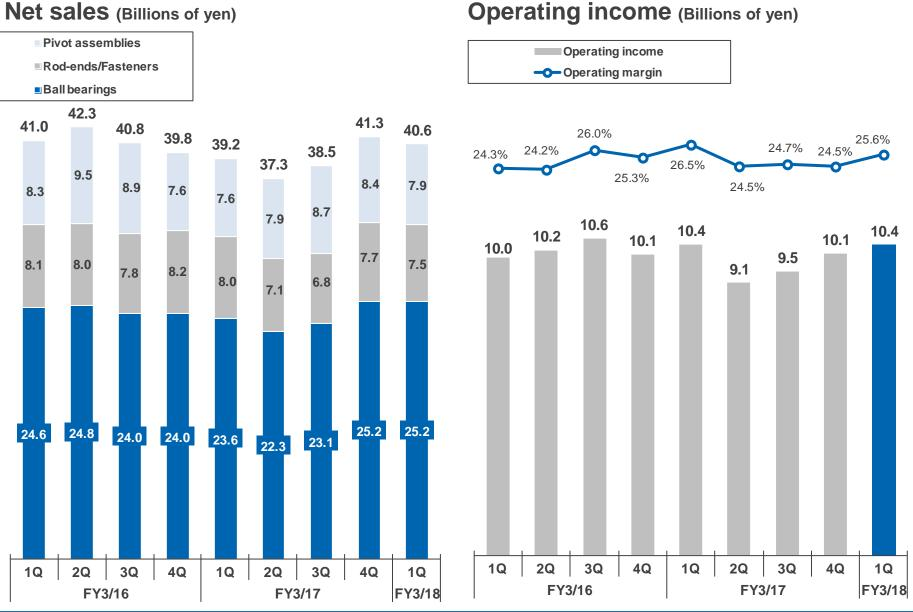
# **Operating Income**

## 1Q operating income hit record high



## **Machined Components**

MinebeaMitsumi Passion to Create Value through L

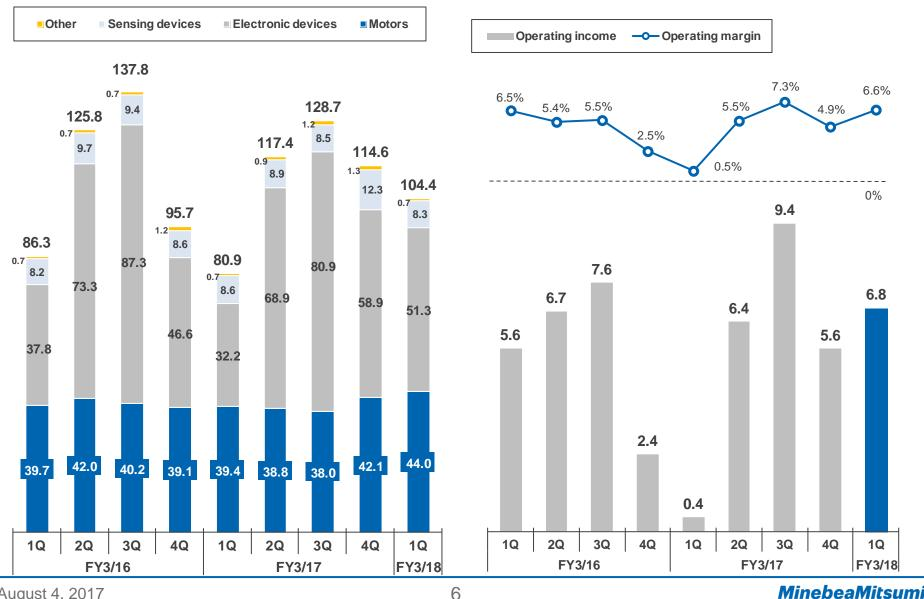


### Net sales (Billions of yen)

## **Electronic Devices & Components**

Passion to Create Value through Di

### Net sales (Billions of yen)



**Operating income** (Billions of yen)

# Mitsumi Business

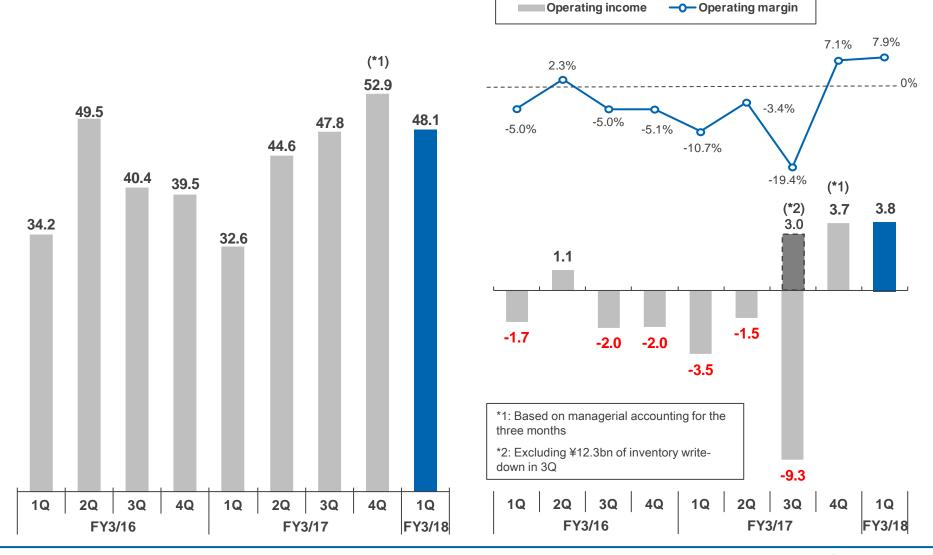
Both net sales and operating income in and before 3Q FY3/17 are pre-merger results. 4Q FY3/17 results are based on managerial accounting for the three months.

### Quarterly

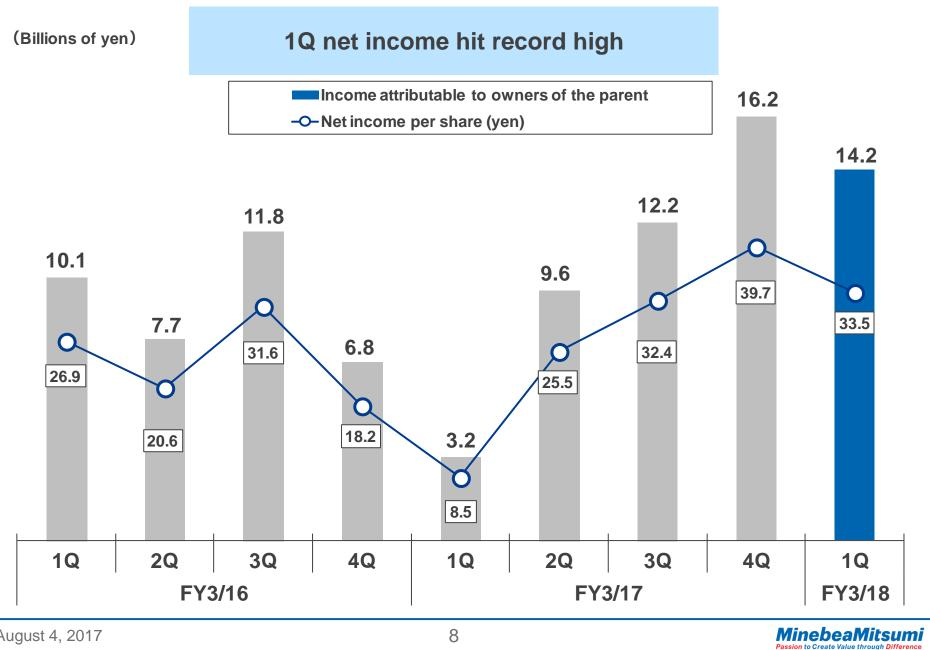
MinebeaMitsumi

### Net sales (Billions of yen)

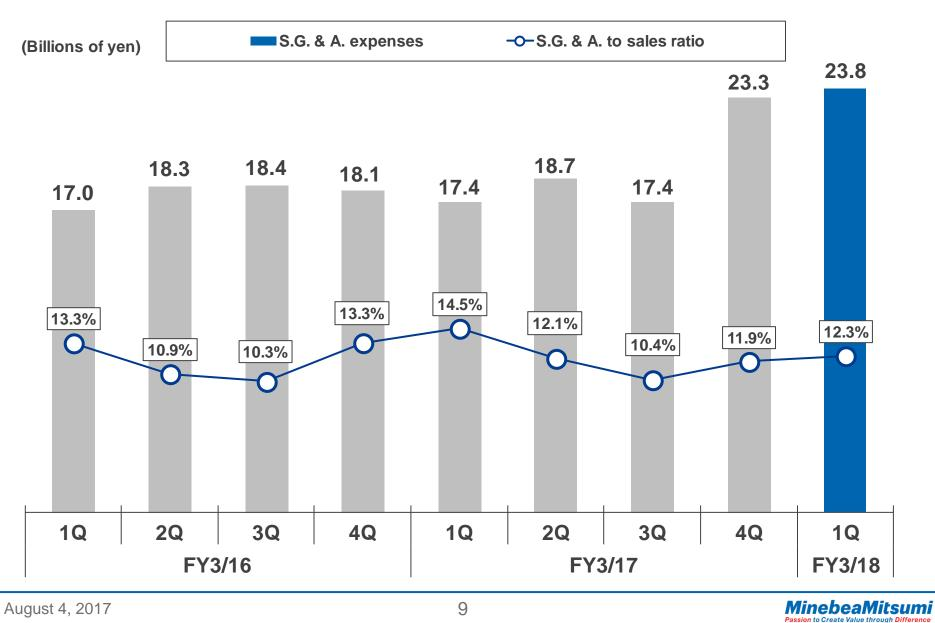
## **Operating income** (Billions of yen)



## **Net Income**

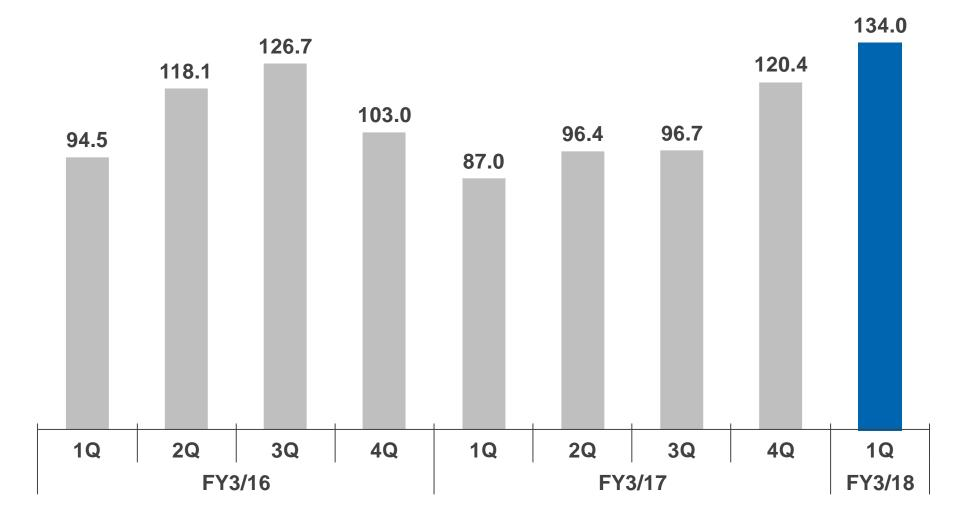


## S.G. & A. Expenses

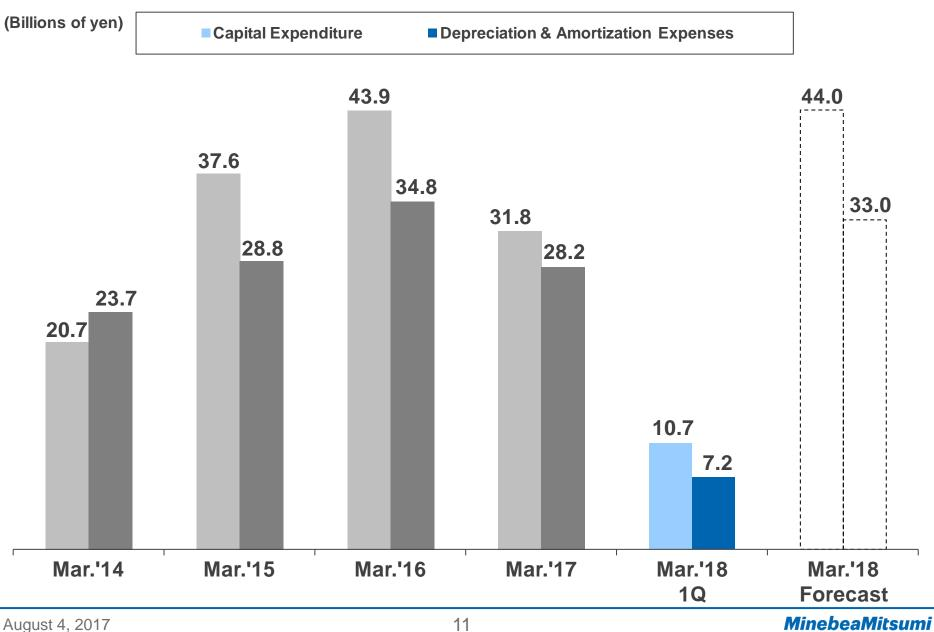


## Inventories

(Billions of yen)



# **Capital Expenditure & Depreciation**

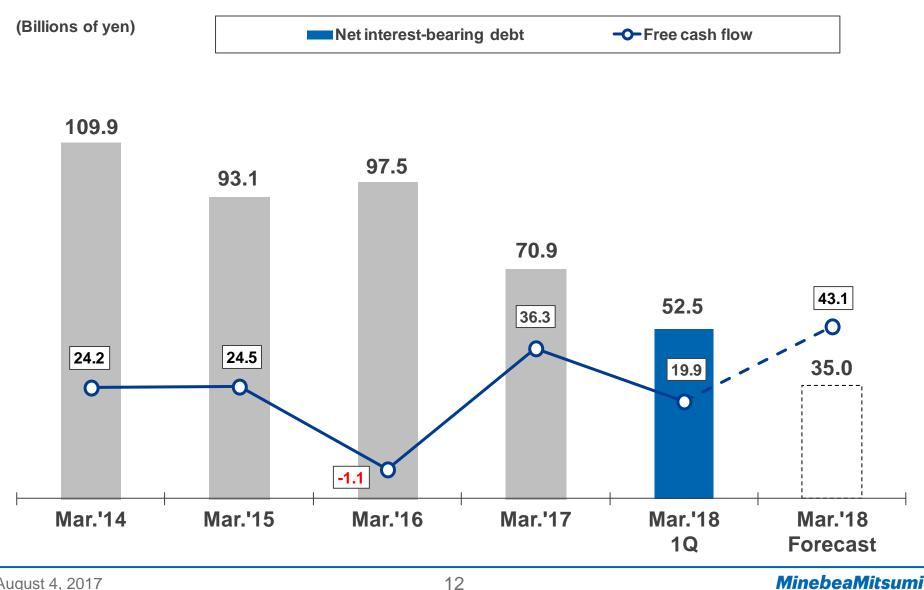


Yearly

Passion to Create Value through Difference

## **Net Interest-Bearing Debt/Free Cash Flow**

Passion to Create Value through Difference



# **Forecast for Fiscal Year Ending March 31, 2018**

# Expecting net sales, operating income, ordinary income & net income hit record highs

	FY3/17	FY3/18					
(Millions of yen)	Full Year	1st Half Initial Forecast	1st Half Revised Forecast	2nd Half No Change	Full Year Revised Forecast	ΥοΥ	
Net sales	638,926	376,400	436,400	373,600	810,000	+26.8%	
Operating income	49,015	26,300	37,300	29,700	67,000	+36.7%	
Ordinary income	48,393	25,800	36,800	29,200	66,000	+36.4%	
Income attributable to owners of the parent	41,146	19,400	28,700	22,100	50,800	+23.5%	
Net income per share (yen)	107.33	45.83	67.78	52.20	119.97	+11.8%	

Foreign exchange rates	FY3/17 Full Year
US\$	¥108.76
Euro	¥119.34
Thai Baht	¥3.09
Chinese RMB	¥16.18

FY3/18 2Q to 4Q Assumptions
¥105.00
¥115.00
¥3.06
¥16.00

MinebeaMitsumi

# **Forecast for Business Segment**

(Millions of yen)	FY3/17	FY3/18					
	Full Year	1st Half Initial Forecast	1st Half Revised Forecast	2nd Half No Change	Full Year Revised Forecast	ΥοΥ	
Net sales	638,926	376,400	43,640	373,600	810,000	+26.8%	
Machined	156,310	80,200	81,900	80,800	162,700	+4.1%	
components Electronic devices and components	441,615	202,500	245,500	194,500	440,000	-0.4%	
Mitsumi business	40,342	93,300	108,700	97,900	206,600	X5.1	
Other	658	400	300	400	700	+6.4%	
Operating income	49,015	26,300	37,300	29,700	67,000	+36.7%	
Machined components	39,147	20,100	21,000	20,900	41,900	+7.0%	
Electronic devices and components	21,898	10,600	15,900	11,400	27,300	+24.7%	
Mitsumi business	2,315	4,400	9,000	5,600	14,600	X6.3	
Other	(120)	(200)	(300)	(200)	(500)	X4.2	
Adjustment	(14,223)	(8,600)	(8,300)	(8,000)	(16,300)	+14.6%	

MinebeaMitsumi Passion to Create Value through Difference

# Miniature ball bearing demand has been growing

External shipment volume up YoY for 19 consecutive quarters! June volume hits new record high of 187 million units Monthly production volume to hit 300 million units by May 2018!

#### **Ball Bearing External Shipment Demand shows no signs** (millions/month) of letting up Capacity Expansion by 190 187 Improving the Productivity 178 ✓ 1Q external shipment volume up 11% YoY 177 171 ✓ 3 growth drivers 175 1. Automobiles 2. High-end home appliances 155 3. Servers **Profitability to improve** Production capacity steadily increasing via better productivity (Production hit 267 million units in May and June!) Optimizing inventory to improve profitability April May Full Year June Mar. '16 Mar. '17

August 4, 2017

Result

Result

Forecast

MinebeaMitsum

Result

Mar. '18

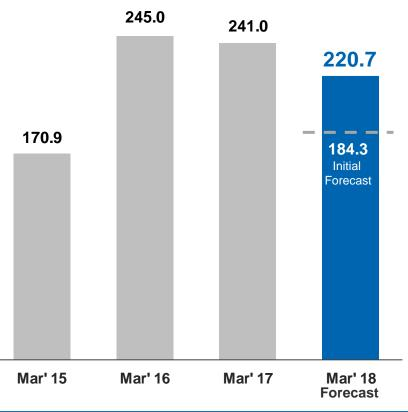
## 1Q off to a good start with only usual seasonal drop-off in demand From 2Q demand will get into gear



### **Net Sales of Electronic Devices**

(Billions of yen)

MinebeaMitsum



# Mitsumi business driving profits up

Improved performance in products other than smartphones & game consoles contributed to stabilizing Mitsumi profitability

## Strong tailwind for smartphones and game consoles from 2Q

- ✓ Camera actuator shipment volumes to grow further
- ✓ New game console productions to go into full swing

## 7 Spears contribute to stabilizing profitability

✓ Profits for sensors, connectors/switches, power supplies, wireless products, and analog semiconductors will steadily improve, giving the Mitsumi business a big boost and laying a solid foundation of profitability.

#### MinebeaMitsumi's 7 spears (from Mitsumi's products)





Gauge pressure

Air pressure sensors

Automobile

Connectors

(FAKRA)

Pressure sensors



USB Type-C





Tactile Switches



AC adapters for information equipment





AC/DC converter ICs

MinebeaMitsum

# Joint business development agreement signed with Ricoh

## Bed sensor system makes ultimate monitoring dream a reality

#### MinebeaMitsumi Passion to Create Value through Difference

- High precision sensing devices
- Mitsumi wireless communication technology
- RICOH imagine. change.
- Systemization technology
- Outstanding customer support



Sales target for FYE 3/2021 3

billion ven (nursing care facilities only)

MinebeaMitsum

## Tap into social infrastructure as a key IoT component

### PHASE I

Establishment of the **Basic Platform to watch** over elderly persons in the Nursing Care Market

- (weight, body movement, respiration, etc.)
- Fall and toppling over prevention
  Analysis of daily activity patterns alert
- · Cooperation with various nursing systems (Nursing care record, nurse call)

### **PHASE II**

**Provisions of Illness Prediction / Prognosis** Support using AI in the **Nursing and Medical Markets** 

- Detection of biometric information
  Detection of biometric information (heart rate)
  - Data analysis utilizing AI

  - Provision of the most optimal

medical/nursing service for users

### PHASE III

Expansion to an Integrated Information Service Platform in Nursing, Medical, Child-rearing and Other Markets

- Detection of biometric information from various sensors (Blood glucose levels, blood pressure, etc.)
- Integrated utilization of information such as surveillance cameras, location measuring information, medical related and other services and devices



Any statements in this presentation which are not historical are future projections based on certain assumptions and executive judgments drawn from currently available information.

Please note that actual performance may vary significantly from any particular projection due to various factors.

Factors affecting our actual performance include but are not limited to: (i) changes in economic conditions or demand trends related to MinebeaMitsumi's business operations; (ii) fluctuation of foreign exchange rates or interest rates; and (iii) our ability to continue R&D, manufacturing and marketing in a timely manner in the electronics business sector, where technological innovations are rapid and new products are launched continuously.

All the information in this document is the property of MinebeaMitsumi Inc. All parties are prohibited, for whatever purpose, to copy, modify, reproduce, transmit, etc. this information regardless of ways and means without prior written permission of MinebeaMitsumi Inc.